

Auto-Balanced Ionization System

Model 360A lonizing Blower





Features

CoreStat Auto-Balanced Technology Steady-state DC Ion Emission Low Balance Facility Monitoring System(FMS) Interface Alarm (HV Power Fail) Small Size for In-Tool and Bench Top

Benefits

No Calibration Required
4-20mA Current Loop and Relay Output Monitoring
Visual Alarm
Audio Alarm
Emitter Point Easy Clean and Replace
Connect to Process Equipment
Versatile Applications

Applications

Tribocharging is a typical ESD source and induced field from insulators must be controlled in EPA(ESD protected area). Process required insulators are commonly used in many places and should be neutralize by ionization systems.

CoreStat auto-balanced technology, Model 360A has designed versatile applications for semiconductor backend, printed circuit board assembly and general electronics applications. Model 360A ionizing blower doesn't required regular based calibration and intrinsically maintain low offset voltage within a spec.

Facility monitoring system interface will allow real time ionizer status monitoring and give visual(LED) & audio(buzzer) alarms when HV power fail.

Model 360A CoreStat Ionizing Blower

Specifications

Input Voltage 24V DC, 4 Watt (Maximum)
Ion Emission Steady-State DC Technology

Ion Balance < ±20V

Discharge Time ±1000V to ±100V less than 5 sec at 30cm

±1000V to ±100V less than 8 sec at 60cm

Aif Flow 27 CFM

Emitter Point Tungsten 99.99%

Alarm Function Visual (LED), Audio (Buzzer) when HV Power Fail

Output Monitoring FMS Interface

Material Enclosure - ABS (Gray), Filter Cover - ABS (Black)

Bracket - Aluminum Powder Coating

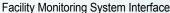
Operating Environment Temperature : 15 ~ 35°C

Relative Humidity: 35 ~ 75% RH

Dimensions 80W x 110H x 64D mm without bracket

105W x 120H x 64D mm with bracket

Weight 335g (with bracket)
Warranty 2 year Limited



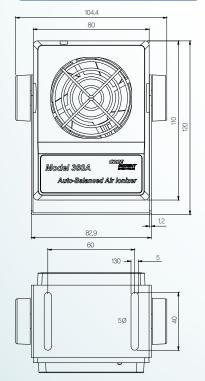


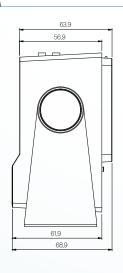
Pin No.	Description		
FMS 1	Alarm relay output		
FMS 2	Relay common		
FMS 3	Normal relay output		
FMS 4	Current output for each operation		
FMS 5	Current output reference ground		

Facility Monitoring System Output Signals				
Condition	FMS 1 ~ 2	FMS 2 ~ 3	FMS 4~5	
Normal state	Open	Closed	4 ~ 5mA	
Alarm State	Closed	Open	17 ~ 20mA	
No Power	Closed	Open	0mA	

Model 360A Discharge Time

Sizes & Dimensions(mm)





-300